Holder Blocker Selection Guide

Important: Be sure to include Shipping Address with orde

138 Series: (3/8" tape width)

175 Series: (3/4" tape width)

Select Holder Blocker Using Kvp-MAS Chart below. Specify quantity in box next to style and check appropriate density (density is in parenthesis): QUANTITY

Select Holder Blocker Using Kvp-MAS Chart below. Specify quantity in box next to style and check appropriate density (density is in parenthesis): QUANTITY DOCTOR OR COMPANY NAME (I) White DOCTOR OR COMPANY NAME (IÍ) Green 138A (I) White 175A (III) Yellow Standard (II) Green (IV) Red ADDRESS, CITY, STATE ADDRESS, CITY, STATE DOCTOR OR COMPANY NAME DOCTOR OR COMPANY NAME R (I) White 138**B** (IÍ) Green 176A (I) White (IIÍ) Yellow Curved (II) Green ADDRESS, CITY, STATE L 🗋 (ÌV) Red ADDRESS, CITY, STATE DOCTOR OR COMPANY NAME NOTE: DOCTOR OR COMPANY NAME A (I) White **138C 138C Flexible** 177A (II) Green М L comes in one Flexible 🗋 (IIÍ) Yellow density Only ADDRESS, CITY, STATE ADDRESS, CITY, STATE Р 🗋 (ÌV) Red Blue only DOCTOR OR COMPANY NAME (I) White (II) Green DOCTOR OR COMPANY NAME R LF RF (I) White 178A 139A (IIÍ) Yellow (II) Green ADDRESS, CITY, STATE LH RH (IV) Red т. ADDRESS, CITY, STATE

Imprint: (please print clearly) **Maximum 26 Characters including spaces TOP LINE** -

		 						-		 	
BOTTOM LINE 🤿									-		
DEALER:						C	(vp-	MA prese	Sents D		
DEALER NAME				_	75 70						
CITY	STATE_	 ZIP		_	65				YE		ÉĎ V
PHONE ()		 	 	-	60 Kvp			$\left \right $	$\left \right $		
NAME				_	55 50		(GRÉEN			

NAME	
ADDRESS	
CITY	STATE/ PROVINCE ZIP
COUNTRY	. PHONE ()
ATTN:	



45

40

35

WHITE

3

5

X-Rite, Incorporated - World Headquarters 3100 44th Street, SW • Grandville, Michigan 49418 USA Phone 616 534-7663 • Fax 1 800 292-4437

10

MAS

30

50

100

X-RITE. INCORPORATED PHOTO/MEDICAL GROUP: PHONE: 1 888 826-3044 . FAX: 1 888 826-3061

Holder Blocker User Guide

Here's how to select the right X-Rite holder blocker for your needs:

- Identify the Kvp and MAS used for your X-ray technique.
- Refer to the chart and select the appropriate holder blocker required.
- If desired, each holder blocker can be customized with the physician's name or the clinic's name as well as the clinic's location (city and state). Limit is 26 characters on both the top and bottom lines.

When an exposure is made with the holder blocker in place this customized information is automatically recorded on the film.

Holder Blockers for Specific Systems:

Dental:

CEPHLAMETRIC - 138A-Flat-(II) Green PANORAMIC - 138B-Curved-(I) White BAG CASSETTE - 138C - Flexible - Blue Only


General and Veterinary:

WHITE - Dental, Feet, Small Animals and Bones GREEN - Arms, Medium Animals YELLOW - Large Animals, Back and Chest RED - Cows and Horses, Some Chiropractic Applications

How to Use X-Rite Marking Tape




Cut the tape to the desired length... or use pre-cut 3" strips.



Affix the tape to the correct holder blocker with the tape's black area centered down the blocker's length. Use the overhanging tape to affix the label to the tube side of a cassette.

(Caution: do not place the tape and holder blocker in an area where a cassette has an identification window. The lead behind the intensifying screen does not allow for proper tape identification.)






Using a ballpoint pen, press firmly and print the patient's name on the marking tape.



Place the cassette and make the exposure.

Note:



Remove the paper backing by folding slightly to split the two pieces.



If the tape and holder blocker are too light to identify, select the next lower holder blocker on the chart; if the tape and holder blocker are too dark, select the next higher one.

When using a KVP higher than 80, the holder blocker and tape can be located in an area behind tissue so that the patient will filter the excess radiation. A lower numbered holder blocker may have to be used.